

Operation Instruction

M-223 Pet Presence Detector

Make your choice

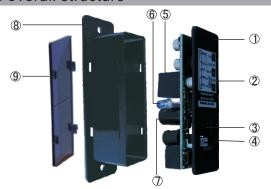


1 Security Guide



Thank you for your purchasing, please refer to the following details before using

The overall structure



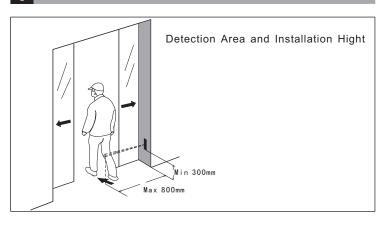
- ① Bottom cap
- 2 Wiring diagram
- 4 Wiring plug
- 7 Transmit cabin
- 5 Receiving cabin 8 Cover
- 3 Detection area adjust screw 6 Indicating lamp (red, blue)
- 9 Filter



Adjust the detection area adjust screw in the clockwise direction, the detection area

Adjust the detection area adjust screw in the counterclockwise direction, the detection

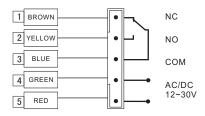
5 Installation



3 The overall characteristic

- Design of integral surface cover, dapper appearance dampproof, dustproof. Easy installing, available for connecting with autodoor and rotating door.
- Detection range from 0~80cm can be adjusted flexibly according to different occasion.
- Low-power consumption for long service life.
- Transmitter and receiver are a common body can be installed in one side.
- It can prevent human, children and small pets crush event effectively.
- Perceive the lower part of the 800 mm in the vicinity of the personnel and pet and issue the relay contact signal timely.

4 The definition of input and output



5 Accessories

- (one(The main sensor)
- (two(Retention screw
- Po one(Socket line(
- (one(Operating Instructions

6 The main technology parameter

Power Supply: AC/DC12~30V Static Power:70mA Dynamic Current: 119mA

Inductive Distance: 1~80cm

Induction Way:Infrared active reflection Working Temperature: -20 °C +60 °C

Hole Size:77 (L) ×24 (W) ×30 (H) mm

Fixed Mode: Hole-hidden screw