# **Operation Instructions**

## M-213R Automatic Door Magnetic Lock

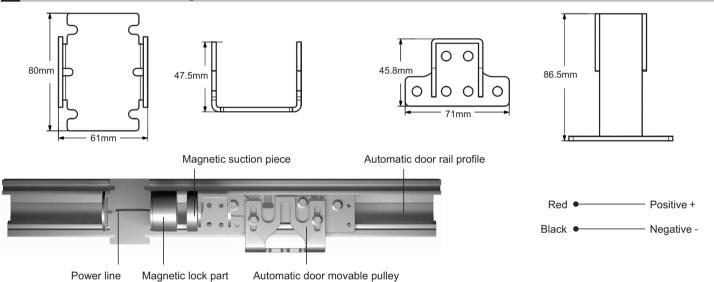


### 1 Safety Instructions




Thank you very much for purchasing this product, in order to use it correctly, please read this operation manual carefully before using it.

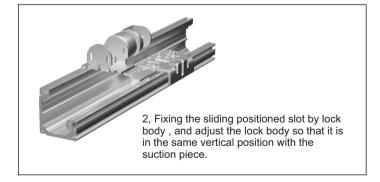
#### 2 Product Overview & Wiring



#### 3 Installation and Adjustment



1, Fixing the location holes of the bracket by the suction piece, if the magnetic lock part is not matched with the suction piece, please loosen the suction piece and install it to other side of the bracket to match.



#### 4 Technical Parameters

Voltage input:	DC 12V(DC 24V customized)	Working temperature:	-20°C~55°C
Working current:	190mA	Working humidity:	0-90%RH
Pull strength:	60KG(130LBS) linear tension	Lock part size:	50(Φ)x35(H)mm
Surface coating:	Environmentally friendly chromium plating treatment	Suction piece size:	50(Φ)x9(H)mm

#### 5 Packing List

- Magnetic lock\*1
- Operation instructions \*1
- Screws bag(3pcs PM6x10 screws)