
Operation Instructions

M-213F Automatic Door Magnatic Lock



1 Safety Instructions

Thank you very much for purchasing this product, in order to use it correctly, please read this operation manual carefully before using it.

2 Installation and Adjustment

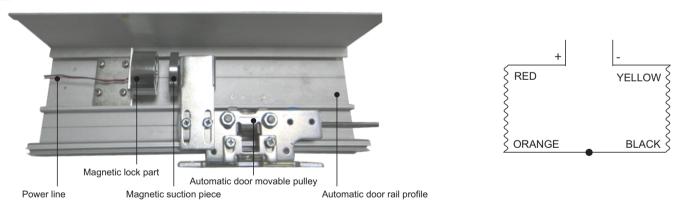
- 1, Fixing the location holes of the bracket by the suction piece, if the magnetic lock part is not matched with the suction piece, please loosen the suction piece and install it to other side of the bracket to match.
- 2, Fixing the sliding positioned slot by lock body, and adjust the lock body so that it is in the same vertical position with the suction piece.



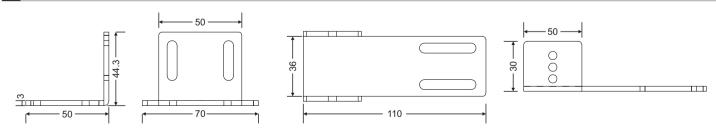
[1]



3 Correct installation drawing & wiring



4 Product dimension



5 Technical Parameter

Vol	tage inpu	t: DC 24V

Working current: 87mA

Pull strength: 60KG(130LBS) linear tension

Surface coating: Environmentally friendly chromium plating treatment

Working temperature: -20°C~55°C Working humidity: 0-90%RH Lock part size: 50(Φ)x35(H)mm Suction piece size: 50(Φ)x9(H)mm