Operation Instruction

M-210G Power for access

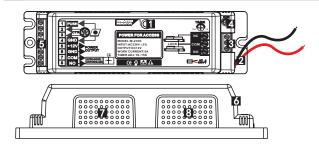
Make your choice......



Safety Instruction

Thank you for purchasing CANBO product, please read this instruction before using.

2 Product overview



- 1 Operation indicator
- AC220V input
- 3 Electric bolt input
- Delay time adjuster for Door open
- The terminal of input and output Outer Cover
- 7 8 Cooling window

The overall characteristic

Using high-performance high-efficiency transformer, output of high efficiency and less heat, low noise

With one group of relay contact signal output, suitable to meet the needs of unlocking the electric lock and opening the autodoor. With time difference to achieve unlocking the electric lock first and hen open the autodoor.

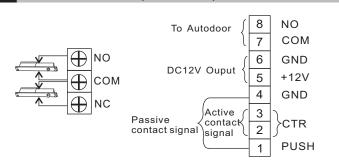
With the input of active open signal and passive open signal to achieve opening the autodoor by different controls.

With delayed contact signal output, this product can be used as signal converter to connect with other controls

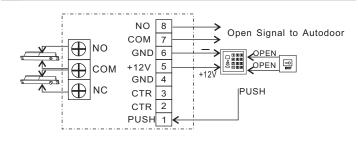
Timing control to adjust opening time from 1-15S.

With operation indicator to confirm the validity of every actions.

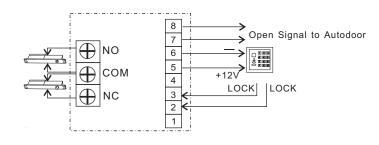
4 The definition of input and output terminals



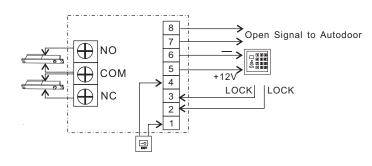
5 Wiring diagram



PUSH Signal to unlock electric lock and open door



Lock signal of access to unlock the electric bolt and open door



Exit switch to unlock the electric lock and open door

- Indicator with red light when is power- on. Indicator with green light when

Timing control:
Rotate the timing control in a clockwise direction, door-open time will be long Rotate the timing control in a counterwise direction, door-open time will be short.

6 Specific considerations

- AC current input into two lines, Fire wire and zero line respectively
- Welding fuse is placed, the fuse should be changed timely in case
- The electric lock is locked at normal time when no power is supplied. When active open signal of DC12V input, the electric lock unlocked.
- Demolishment and maintenance should not be carries by non-professions
- Since the released dates are guaranteed for one-year. Except for the human-factor destory.

7 Technical parameter

Input voltage:	AC220v±5%
Output voltage:	DC12V
Output power:	5A
Open delayed ime:	1~15s
Time difference for unlock electric lock and open door:	0.5s
Appearance dimension:	191(L)x53(W)x40(H)mm